KROMA 217

new device.

ことのスラ

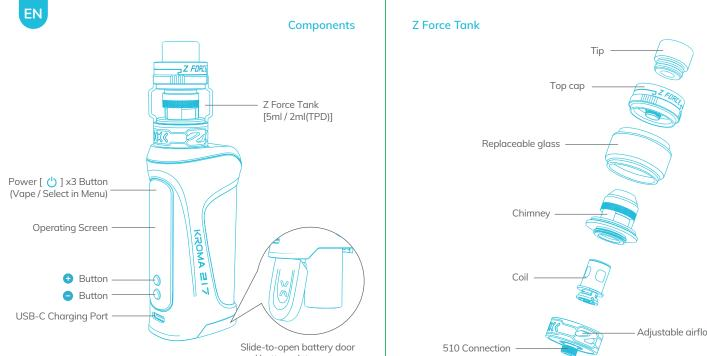
facebook.com/Innokin.Technology



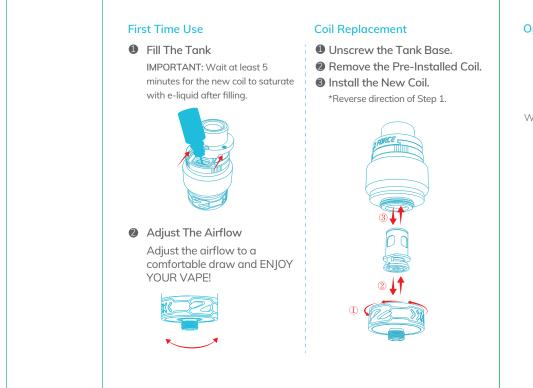


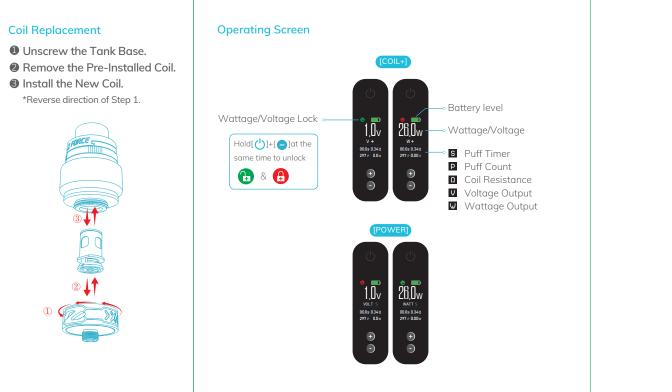


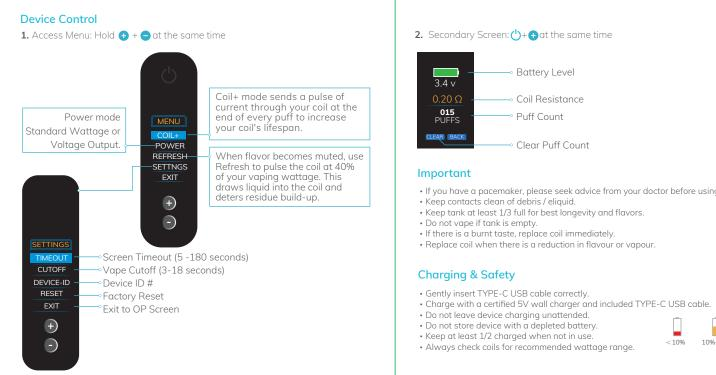




First Time Use Fill The Tank YOUR VAPE! Slide-to-open battery door and battery slot Adjustable airflow







When the battery voltage is lower than 2.7V, the device will not power on.



LOW VOLT Warning is displayed when battery voltage is lower than 3.3V. Battery voltage is shown on the secondary screen.





Solution: Vape Cutoff time is set through the Menu.





HIGH TEMP Warning is displayed when the PCB Temperature exceeds 90°C Solution: Wait for the PCB to return to a safe temperature.

olution:Check the tank/coil and replace the coil.







<10% 10%~60% >60%

OW RES Warning is displayed and output is disabled when the coil

OILSHORT Warning is displayed when there is a short-circuit in the coil and

5V/1.7A

button or connect a powered Type-C USB cable.

When the battery power is low, the device will automatically reduce the output wattage Please recharge the device to continue vaping.

Tank Capacity 5ml/2ml(TPD)

External 18650 battery: 6.0~80W External 21700 battery: 6.0~100W

External 20700 battery: 6.0~100V